

# Two stage valves type NE

Two stage valves are used for hydraulic systems fed by two stage pumps (low and high pressure). They unit the flow from both pumps, automatically switch the low pressure circuit to idle circulation as soon as the adjusted pressure is achieved or exceeded by the high pressure circuit and safeguard both pumps from excessive pressure above the set figures. These valves are intended for use together with 3/3- or 4/3-way directional valves controlling hydraulic cylinders.

Bottom ram presses and single acting hydraulic cylinders are better controlled by switch units type CR.

Nomenclature:	Iwo stage valve					
	(high pressure (HP) /					
	low pressure (LP) stage)					
Design:	Individual valve for pipe connection					
Adjustability:	Tool adjustable					
p <sub>max</sub> :	500 700 (HP) / 30 80 (LP) bar					
Q <sub>max</sub> :	25 (HP) / 180 (LP) lpm					

HP

High pressure



## Basic types and general parameters

Basic type	Pressure p <sub>max</sub> (bar)		Flow Q <sub>max</sub> (lpm)		Tapped ports (BSPP)			Symbol		
and size										
	HP	LP	HP	LP	A, R	HP	NP	NE 20	NE 70, NE 80	
NE 20	20 700	16 80	10	40	G 1/2	G 1/4	G 1/2	TR A		
NE 70	(0) 500	(0) 60	16	100	G 1	G 1/4	G 3/4		HP	
NE 80	(0) 500	(0) 30	25	180	G 1 1/4	G 3/8	G 1	M HP HP	R	
								LP	Low pressure	

## **Additional versions**

- For direct mounting of valve banks type VB (type NE 21)
- For direct mounting onto hydraulic power packs type MP and RZ

## Order examples

NE 20 - 650/20

Two stage valve NE 20, factory set to 650 bar (high pressure), 20 bar (low pressure)

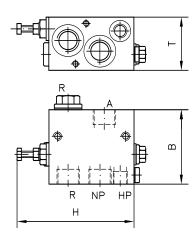
#### NE 70 - 500/10

Two stage valve NE 70, factory set to 500 bar (high pressure), 10 bar (low pressure)

**2.3**-26

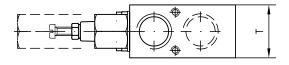
#### **Dimensions**

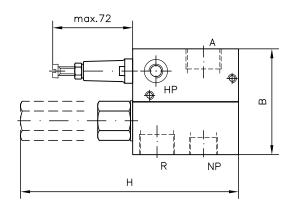
# Type NE 20



Basic type	н	В	Т	m (kg)
NE 20	110	70	50	2.1
NE 70	131	100	50	3.4
NE 80	259	120	60	7.0

# Type NE 70, NE 80





All dimensions in mm, subject to change without notice!

#### **Additional information**

• Two stage valves type NE

 Hydraulic power packs type MP, MPN, MPW

• Two stage pump type RZ

• Circulation valve type CNE

• Two stage connection block type NA

D 7161

D 7200, D 7200 H, D 7207

D 6910, D 6910 H

D 7710 NE

D 6905 A/1

• Switch unit (for presses) type CR

D 7150

• Directional seated valves type VB

D 7302

 See also section "Devices for special applications" (Press control, Devices for up to 700 bar)

For page and section of the devices additionally listed, see type index